Hoshizaki America, Inc.

Cabinet Stand

Models

SD-200

SD-270


SD-450

SD-500

SD-700

SD-750

PARTS LIST



www.hoshizaki.com



Number: 71361 Issued: 3-13-2015

CONTENTS

Auxiliary Codes	3
Note About Ordering Parts	
A. Cabinet Stand Assembly	
B. Door Assemblies	
C. Accessories	

Auxiliary Codes

SD-20	00	SD-50	00
R-5	January 2006	R-5	January 2006
R-6	December 2006	R-6	November 2006
S-5	January 2007	S-5	January 2007
T-5	February 2008	T-5	January 2008
U-5	February 2009	U-5	February 2009
V-5	January 2010	V-5	January 2010
V-5 A-5	January 2011	A-5	January 2011
B-5	January 2012	B-5	January 2012
C-5	January 2013	C-5	January 2013
	-	D-5	•
D-5	February 2014		January 2014
E-5	January 2015	E-5	January 2015
SD-2	70	SD-7	00
R-5	January 2006	R-5	January 2006
R-6	November 2006	S-5	March 2007
S-5	January 2007	T-5	April 2008
T-5	January 2008	U-5	March 2009
U-5	January 2009	V-5	February 2010
V-5	January 2010	A-5	March 2011
A-5	January 2011	B-5	March 2012
B-5	January 2012	C-5	January 2013
C-5	January 2013	D-5	July 2014
D-5	February 2014	E-5	January 2015
E-5	January 2015		·
	•	SD-7	50
SD-4	50	R-5	January 2006
R-5	January 2006	R-6	December 2006
R-6	November 2006	S-5	February 2007
S-5	January 2007	T-5	January 2008
T-5	January 2008	U-5	January 2009
U-5	January 2009	V-5	March 2010
V-5	January 2010	A-5	February 2011
A-5	January 2011	B-5	January 2012
B-5	January 2012	C-5	January 2013
C-5	January 2013	D-5	January 2014
D-5	March 2014	E-5	February 2015
E-5	January 2015		,
-	,		

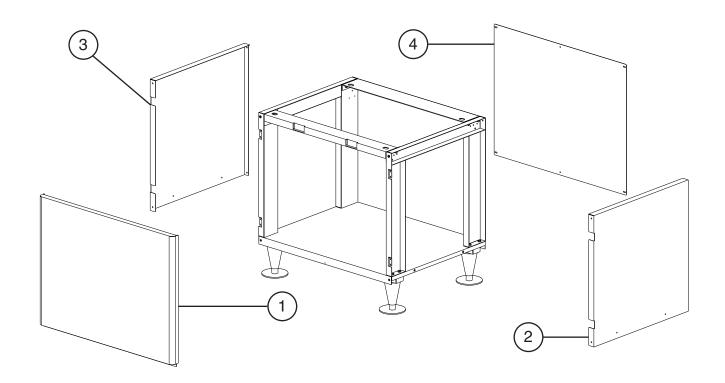
Auxiliary Code Breakdown

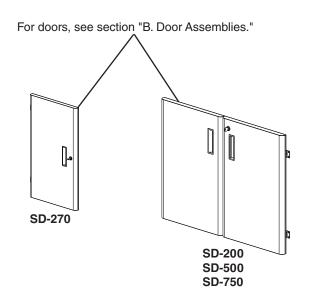
The auxiliary code is the first two characters in the serial number. The first character indicates the year. Years progress or regress in alphabetical order. The series runs from "A" through "V" and the letters "I" and "O" are skipped. The second character indicates significant part changes within a year. Base is "5" and this number advances for each change. In cases where there is a letter in parentheses, this designates the month. This is the last character in the serial number. The series runs from "(A)" through "(M)" and the letter "(I)" is skipped. This designation is only included when identifying a parts change within an auxiliary code.

Note About Ordering Parts

Most assemblies cannot be ordered as complete units; parts in the assemblies generally must be ordered separately.

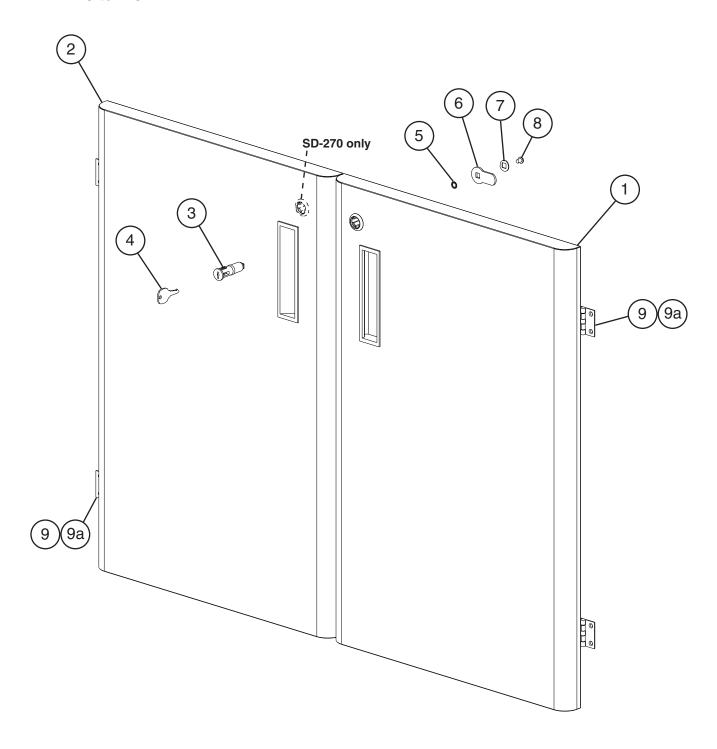
A. Cabinet Stand Assembly SD-200, SD-270, SD-450, SD-500, SD-700, SD-750 R-5 to E-5





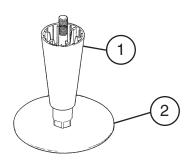
Title: A. Cabinet Stand Assembly Model: SD-200, SD-270, SD-450, SD-500, SD-700, SD-750											
				Required Number							
				R-5							
Index		Material or		to							
No.	Description	Model Number		E-5							
1	Front Panel	SD-450	2A4002-01	1							
		SD-700	2A4003-01	1							
2	Right Side Panel	SD-200	3A4244-01	1							
		SD-270	3A3765-01	1							
		SD-450 SD-500	3A3700-01	1							
		SD-700 SD-750	3A3677-01	1							
3	Left Side Panel	SD-200	3A4243-01	1							
		SD-270	3A3766-01	1							
		SD-450 SD-500	3A3701-01	1							
		SD-700 SD-750	3A3678-01	1							
4	Rear Panel	SD-200	3A3802-01	1							
		SD-270	3A3767-01	1							
		SD-450 SD-500	3A3702-01	1							
		SD-700 SD-750	3A3679-01	1							

B. Door Assemblies SD-200, SD-270, SD-500, SD-750 R-5 to E-5



Title: B	Title: B. Door Assemblies Model: SD-200, SD-270, SD-500, SD-750											
				Required Number								
				R-5								
Index		Material or		to								
No.	Description	Model Number	Part Number	E-5								
1	Right Door Assembly	SD-200	3A3805A01	1								
	(includes items 3 through 8)	SD-500	3A3705A01	1								
		SD-750	3A3688A01	1								
2	Left Door Assembly/SD-270	SD-200	3A3806A01	1								
	(includes items 3 through 8)	SD-270	3A3770A01	1								
		SD-500	3A3706A01	1								
		SD-750	3A3689A01	1								
3	Lock Tumbler (includes item 4)		4A0462-01	1								
4	Lock Key		4A0460-01	1								
5	Lock Washer		4A0459-01	1								
6	Lock Stop Washer		4A0458-01	1								
7	Door Lock Cam		4A0228-01	1								
8	Lock Screw		4A0461-01	1								
9	Door Hinge	All Doors	4A3879-01	2								
9a	Flat Head Screw 4x8		7C22-0408	4								

C. Accessories SD-200, SD-270, SD-450, SD-500, SD-700, SD-750 R-5 to E-5



Title: C	Title: C. Accessories Model: SD-200, SD-270, SD-450, SD-500, SD-700, SD-750											
				Required Number								
				R-5								
Index		Material or		to								
No.	Description	Model Number	Part Number	E-5								
1	Adjustable Leg		4A2526-01	4								
2	Leg Protector		3A0134-01	4								